

Electrical Engineering and Computer Science Department

Technical Report NWU-EECS-06-09 August 3, 2006

Lucid Dreaming: Reliable Analog Event Detection for Energy-Constrained Applications

Sasha Jevtic Mat Kotowksy[†] Robert Dick Peter Dinda Charles Dowding[‡]

Abstract

Existing sensor network architectures are based on the assumption that data will be polled. Therefore, they are not adequate for long-term battery-powered use in applications that must sense or react to events that occur at unpredictable times. In response, and motivated by a structural autonomous crack monitoring (ACM) application from civil engineering that requires bursts of high resolution sampling in response to aperiodic vibrations in buildings and bridges, we have designed, implemented, and evaluated *lucid dreaming*, a hardware/software technique to dramatically decrease sensor node power consumption in this and other related event-driven sensing applications. Our hardware is an add-on board for standard Crossbow Motes that makes use of an ultralow-power analog comparator and an in-system programmable precision voltage reference. The sensor, e.g., geophone, output voltage is compared to the reference. When it exceeds the reference, an interrupt is delivered to the Mote, activating it and triggering high-resolution sampling. In the structural integrity monitoring application, this is achieved with 1/245 the average power consumption required by existing sensor network architectures, thereby dramatically increasing battery lifespan. We believe that the proposed technique will yield similar benefits in a wide range of applications.

[†] Infrastructure Technology Institute, Northwestern University

[‡] Civil and Environmental Engineering Department, Northwestern University

Keywords: Sensor networks, event detection, low power, analog circuits

Lucid Dreaming: Reliable Analog Event Detection for Energy-Constrained Applications

Sasha Jevtic† Mat Kotowsky‡ Robert P. Dick† Peter A. Dinda† Charles Dowding‡

†(sjevtic, dickrp, pdinda)@eecs.northwestern.edu
Dept. of Electrical Engg. and Computer Science
Northwestern University

‡(kotowsky, c-dowding)@northwestern.edu Dept. of Civil and Environmental Engineering Northwestern University

3 August 2006

Abstract

Existing sensor network architectures are based on the assumption that data will be polled. Therefore, they are not adequate for long-term battery-powered use in applications that must sense or react to events that occur at unpredictable times. In response, and motivated by a structural autonomous crack monitoring (ACM) application from civil engineering that requires bursts of high resolution sampling in response to aperiodic vibrations in buildings and bridges, we have designed, implemented, and evaluated lucid dreaming, a hardware/software technique to dramatically decrease sensor node power consumption in this and other related event-driven sensing applications. Our hardware is an add-on board for standard Crossbow Motes that makes use of an ultra-low-power analog comparator and an in-system programmable precision voltage reference. The sensor, e.g., geophone, output voltage is compared to the reference. When it exceeds the reference, an interrupt is delivered to the Mote, activating it and triggering high-resolution sampling. In the structural integrity monitoring application, this is achieved with 1/245 the average power consumption required by existing sensor network architectures, thereby dramatically increasing battery lifespan. We believe that the proposed technique will yield similar benefits in a wide range of applications.

1 Introduction

Wireless sensor networks have the potential to serve as platforms for a wide range of environmental monitoring and control applications. Applications can be considered at many levels, from the individual sensors, to the individual node hardware and software, to the local wireless network formed by nodes, and finally to that network's interaction with the broader world. Our work focuses on interaction among sensors, microcontrollers, and software within individual wire-less sensor network nodes.

In this context, two universal research problems come to the fore: the maintenance problem and the unpredictable event problem. How can we arrange for nodes to operate without frequent intervention? Low maintenance is necessary to allow large-scale deployments in remote environments. It is prevented by short battery life, hence we focus on increasing battery life. How can we arrange for nodes to react to environmental events that occur at unpredictable times? We cannot assume that interesting data will be presented, on a silver platter, whenever requested. Jointly addressing the maintenance and unpredictable event problems requires changes to the sensor network node architecture, allowing it to respond to events at any time while maintaining ultra-low power consumption. We claim that addressing the problem requires a combined hardware and software approach. As described in Sections 2 and 5, attempts to solve these problems with software, alone, have resulted in high power consumption or missed events.

This work is motivated by applications that have the following characteristics:

- 1. They are extremely power-sensitive. The nodes are powered by batteries that can be replaced only after months or years of operation.
- 2. Low-power sensors and computational elements can be used for detecting, but not necessarily taking detailed measurements of, events.
- 3. Events are rare and the computation and/or communication they trigger is short relative to the event interarrival time.
- 4. Event interarrival times are unpredictable.
- 5. It is preferable not to miss, or ignore, events.

Section 3 describes the specific motivating application we target. In that application, events are structural vibrations. They cause a sensor voltage to exceed a threshold, resulting in a burst of high-resolution data logging.

Communication is not a significant power sink for our exemplar application, or other related applications, because sensor data logs and events need not be aggregated in realtime. Thus, queuing collected data on the node and sending batch transmissions allows the radio to be powered down most of the time. Modern ad hoc sensor network protocols [3, 4] can similarly keep radio transmitter and receiver off most of the time.

Surprisingly, given that such applications are legion, existing and proposed sensor network node hardware and software do not adequately support this class of application. The power consumption of the microcontroller and primary sensor are considerable for the following reasons:

- 1. Event detection is done in software via a sleep-readtest-jump polling loop. Polling requires that the primary sensor, analog-to-digital converter (ADC), and microcontroller remain in active states resulting in high power consumption.
- 2. Event arrival times cannot be accurately predicted and should not be lost. Therefore, the amount of time spent in the sleep state, whether deterministic or random, must be small.

We describe the design, implementation, and evaluation of *lucid dreaming*, a hardware/software technique permitting long battery lifespans in applications requiring the detection of unpredictable events. Specifically, lucid dreaming eliminates the need for the primary sensor, ADC, and microcontroller to remain continuously active. The key idea is that event detection can be done in *analog hardware* much more efficiently than as code running on the microprocessor. Hence, our analog hardware, *Mote-Wake*, can wake up a standard Crossbow Mote [19, 16, 9] by raising a hardware interrupt. The interrupt handler in turn causes high resolution sampling to occur.

In our exemplar application, event detection is straightforward: an event interrupt is generated when the sensor's voltage level exceeds a sensor and application-specific threshold. Of course, this is a quite broadly useful event generation function for many applications, but we believe that lucid dreaming can also be generalized to more complex event generation functions. We discuss the possibilities for such generalization in Section 6.

2 Related work

A number of researchers have considered designing hardware, communication protocols [20, 23] or multi-channel paging [2], and power management algorithms [21] to increase battery lifespans in wireless sensor networks. Work on low-power communication is largely orthogonal to the idea described in this article, and can be used in combination with it.

Most previous research on low-power sensing focuses on *periodic* sensing applications in which sensor network nodes may safely enter low-power modes at times of their choosing with the knowledge that data of interest will be available whenever they choose to wake up.

Many applications, however, require the ability to reliably sense and/or react to events that occur at *unpredictable* times, e.g., the structural integrity monitoring application described in Section 3. Previous research on such event-driven applications [15, 17, 22] has relied on existing sensor network architectures. However, this has proven to be a poor fit, leading to high power consumption that results in battery lifespans on the order of hours or days.

Some researchers have attempted to use sophisticated event prediction algorithms to improve the power consumption of existing sensor network architectures when used in event-driven applications [21]. However, without perfect prediction accuracy, such techniques must necessarily miss critical events or waste battery energy. Furthermore, the predictability of events is largely domain-dependent and evaluating it is often a goal of the application research using the sensor network. For many applications, including the one described in Section 3, events are too unpredictable for such methods to be feasible.

Most closely related to our work is that of Dutta et al. [12]. This group has carefully considered minimizing power consumption in event-driven applications, identified the difficulty of detecting rare, random, and ephemeral events using existing sensor network architectures, and proposed a new architecture that uses duty cycling and wakeup circuits to reduce power consumption. Duty cycling sensors to reduce power consumption must necessarily increase the probability of missing random events. This problem is alleviated, to some degree, by allowing sensors to wake up other nearby sensors in response to events. Although this idea is applicable in dense sensor deployments for detecting vehicles and soldiers (Dutta's intended application), it cannot be used in cases where the events of interest are truly ephemeral, i.e., they last for only a moment and do not imply that other events will, with high probability, be observed in the neighborhood of the previous event, as is the case for our motivating structural integrity monitoring application. Dutta et al. also describe the properties of a number of wake-up circuits. Unfortunately, all the sensors and wake-up circuits described have disturbingly high power consumption, i.e., from $880\,\mu\text{W}$ to $19,400\,\mu\text{W}$. In the words of the authors, "We had high hopes for the low-power wakeup circuits used with the infrared and acoustic sensors. Unfortunately, these circuits did not live up to our early expectations." We point out the difficulties Dutta et al. faced only to make clear the importance of the problem we address and highlight our contributions.

Our work makes the following contributions. First, lucid dreaming allows the detection of unpredictable events while maintaining ultra low-power operation. The average power consumption of our sensor and wakeup circuit is $15 \mu W$, which is almost three orders of magnitude lower than the best previously reported. This is a change in magnitude that translates into a change in kind. The use of sensor networks in long-term remote monitoring applications is simply infeasible with battery lifespans on the order of days but becomes practical when battery lifespans can me measured in months or years. Second, our technique does not rely on imperfect prediction heuristics or require that events be spatially or temporally correlated. Third, it guarantees reliable event detection without using duty cycling to trade off reliability for reduced power consumption. Measurements indicate that, when used in our motivating application, lucid dreaming will increase battery lifespan by 245× without any negative impact, bounded only by the shelf life of the batteries in use.

3 Motivation

Mote-Wake was motivated by our discussions with a civil engineering group that is deploying sensor networks based on Crossbow Mote technology. It was clear that existing sensor network architectures were inadequate for their, fairly typical, structural integrity monitoring application. Moreover, we believed that a sensor network node architecture addressing their specific needs would be useful in a broad class of event-driven sensing applications.

The overall objective of the Autonomous Crack Monitoring (ACM) project [11, 10, 6] is Internet-enabled remote monitoring of cracks in, or deformations of, structures to provide timely information about the health of critical infrastructure components such as bridges and buildings. Timeseries data collected from sensors can be analyzed to identify trends and automatically alert engineers and/or regulatory authorities of impending problems. The ACM group's original system [10] is being deployed to compare environmental (long-term) and blast-induced (dynamic) crack width changes in residential structures, and has lead to a new approach to monitoring and controlling construction vibrations. It is a wired system that requires constant power and significant maintenance.

The ACM group is working to replace the existing wired system with a wireless sensor network [14, 18, 11]. Their goal is to support a year of reliable, unattended operation powered only by the two AA batteries in each of the wireless nodes. The work on this application recently won third place honors in the 2005 Crossbow Smart Dust Challenge [14].



Figure 1: Geophone connected to Mote-Wake board mated to Crossbow Mote

At its core, crack monitoring is a *trigger-log-push* application. Extremely high resolution data is needed when the crack is in motion. Crack motion events occur at unpredictable times. Hence, we want to *trigger* when crack motion begins, *log* at the limits of the sampling resolution available until motion subsides, and finally, later *push* the log to an analysis center.

This kind of application fits poorly to existing sensor network node technology, such as the Crossbow Motes the ACM group is using, and to future node technologies of which we are aware. In the ACM application, logging must be done at high resolution. This results in high power consumption. However, we are only concerned with the logs for a relatively short duration after an event, i.e., the onset of crack motion, occurs. Current node hardware provides a wakeup timer, but this does nothing to improve the situation because the time of the next event is not predictable. This leaves the designer with two unsatisfactory choices: sample at a high rate all the time, resulting in inadequate battery lifetimes, or use the wakeup timer to implement some sampling schedule, which will result in undetected events. Neither choice is acceptable for large-scale critical infrastructure monitoring.

The ACM application uses string potentiometer and a geo-

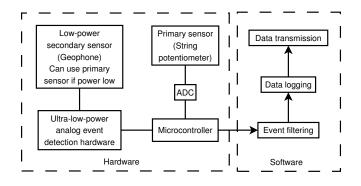


Figure 2: Lucid dreaming system overview

phone [7, 8], which is illustrated in Figure 1. Geophones are un-powered devices that produce output voltages. When used to monitor a crack, crack motion induces a significant voltage that rises above typical background noise. In the default ACM configuration, the string potentiometer is attached to an ADC input on the Mote and the application detects the onset of crack motion by continually sampling the ADC and comparing the sampled value to a threshold. It is the effect of this polling loop that we have moved from software running on the ATMega128 microcontroller and ADC to the custom hardware of the Mote-Wake board.

4 Technical description

Lucid dreaming is a general hardware/software technique for reducing power consumption in individual sensor network nodes that react to events detected via, potentially straightforward, computations on values measured using sensors. The proposed technique has relatively few requirements, and thus is viable in a large number of applications. Moreover, the technique may be used with more platforms other than the MICA2 and MICAz, although doing this would require a PCB redesign.

Figure 2 provides a high-level overview of lucid dreaming as used in our motivating application. The technique has two main components:

• Hardware: Custom analog hardware observes the sensor, detects events based on these observations, and notifies the microcontroller when more sophisticated processing is required. In our example hardware, Mote-Wake, events are detected when the geophone output voltage exceeds a threshold. Other detection methods, e.g., low-power finite state machines, may be used in other applications. Although we use separate sensors for event detection and data logging, the primary sensor may also be used for event detection if its power consumption is sufficiently low. When an event occurs, the hardware raises an interrupt. • Software: The sensor network node is placed in a lowpower standby state whenever there is no sensing, data processing, or communication work to be done. The node can be activated either with a timer (for example, to drive communication), or when a sensor event occurs. In the low power state, the microcontroller is placed in power-down mode, from which it may only be awakened by a hardware interrupt or the watchdog timer. ADCs are powered down and communication interfaces are temporarily disabled. The microcontroller is halted until an external hardware interrupt occurs. In response to an event interrupt, the microcontroller is activated. The microcontroller can the, e.g., activate the ADC and store a series of samples from the primary sensor.

We begin by describing the criteria under which the lucid dreaming technique can be applied. Next, we describe our hardware implementation. Finally, we describe the software side of our implementation.

4.1 Criteria for viability

Lucid dreaming works exceptionally well for our motivating application. We also believe it will be applicable to a range of other event-driven sensor network applications of the kind we described in the introduction, resulting in power savings that depend on a number of application-specific parameters. However, several criteria must be met in order for the technique to be applicable. We now elaborate on these criteria.

Sensor/sensor support circuit power requirements must be modest. Lucid dreaming requires that a sensor be continuously online which, in some cases, necessitates that the sensor be biased continuously. If support circuitry (such as a filter or amplifier) is required, it must also be continuously powered. The power consumption of our technique when no event is occurring is the sum of the power consumptions of the wakeup circuitry, the sensor, and their associated electronics. Hence, as sensor power consumption increases, the benefit of the proposed technique decreases. Fortunately, many sensors have power consumptions that are lower than that of the fully active sensor network node.

The geophone used in the ACM application represents an ideal sensor for use with our technique as it is completely self-powered, and produces a clean, output that does not require amplification. Requirements for powered sensors and/or active support circuits reduce the energy savings realized by the technique.

To maximize the power savings possible from the proposed technique, it may be necessary to add a secondary sensor that exhibits favorable power consumption and output characteristics solely for the purpose of event detection. For example, the ACM application, the geophone is used to detect events. However, upon detecting an event, the system activates a second sensor with much higher power consumption to take a series of detailed measurements.

The important implication is that it is the power consumption of sensor used for event detection, not data logging, that is critical. The event detection sensor need not have linearity, full-scale output, or other ideal characteristics. Thus, a variety of unconventional sensors, or sensors operated in unconventional manners, may be used as event detection sensors, e.g.,

- Solar cells, for light;
- Unbiased microphones, for audio;
- Piezoelectric elements, for vibration; and
- Peltier elements, for temperature differences.

Event arrival times should be difficult to predict exactly. If it is known when the next event is likely or sure to occur, then lucid dreaming no more effective than conventional timer-based periodic or predictive wake-up is. However, the lucid dreaming technique can be beneficial when predictable events exhibit variation from occurrence to occurrence.

Events should be infrequent and quickly processed. As events become more frequent and/or more time-consuming to process, the Mote approaches always-on operation, resulting in decreasing effectiveness of lucid dreaming. Many applications that record or react to infrequent phenomena in the environment, e.g., the ACM application, satisfy this criterion.

Communication should be infrequent and short. The effectiveness of the technique also depends upon the communication behavior of the application. Sensor network nodes often participate in mesh network schemes that require them to wake up and communicate from time to time to perform data aggregation. If communication is frequent and intense, its power costs may dominate the power savings provided by lucid dreaming. The proposed technique is applicable when moderate to small amounts of data are transferred in response to infrequent events.

Event detection should be simple enough to implement using low-power hardware. Events are detected based on sensor observations. For some applications, detecting events of interest may be quite complex. A key idea in lucid dreaming is moving event detection from software into very low power analog hardware, and such hardware is limited in the complexity of measurements based upon which it detects events. Our hardware for the ACM application implements threshold detection. Hardware implementation of more complex functions, such as filtering or low-power finite state machines, is also possible, albeit with larger power requirements. Fortunately, lucid dreaming event detection hardware may safely generate some false positive event indications, which are subsequently eliminated by the sensor network node microcontroller without impacting correctness. Thus, even if it




Figure 3: Top view of Mote-Wake

is impractical to implement perfectly-accurate event detection in low-power hardware, the proposed technique can still be used in conjunction with hardware that generates occasional false positives to reduce Mote activation frequency and, therefore, average power consumption. Because the Mote-Wake hardware and an attached sleeping Mote use significantly less power than an active Mote, it is likely that reducing any substantial quantity of false positives through Mote-Wake hardware enhancements will be beneficial.

4.2 Hardware

The hardware component (Mote-Wake) is the heart of the lucid dreaming technique. It is a simple, ultra-low-power optimized threshold detection circuit designed for direct attachment to a Crossbow MICA2 or MICAz Mote. The Mote-Wake PCB layout (Gerber files) and bill of materials are available for those wishing to build or have built their own Mote-Wake boards.

The Mote-Wake PCB (Figure 3) measures 1.25 in × 2.25 in, and has mounting holes and a set of Hirose 51-pin Mote expansion connectors in the same locations as the Motes and their common expansion modules. The connectors, which pass through all signals, allow Mote-Wake to be placed at an arbitrary location in a MICA2/MICAz hardware stack. The mounting holes, which are connected to GND and surrounded by generous keep-out regions, allow Mote-Wake to be physically secured to the hardware stack with ease, while simultaneously avoiding the risk of shorts or other damage. Mote-Wake is a two-layer board. The unused area on the top copper has been designated as a polygon fill connected to GND, while the unused area on the bottom copper is a polygon fill connected to VCC. This technique provides some of the benefits of VCC/GND planes, e.g., distributed decoupling capacitance and shielding, without the expense of a four-layer board, which would be required for full power planes. Mote-Wake is powered directly from the Mote's VCC/GND, as made available on the 51-pin Hirose expansion connectors.

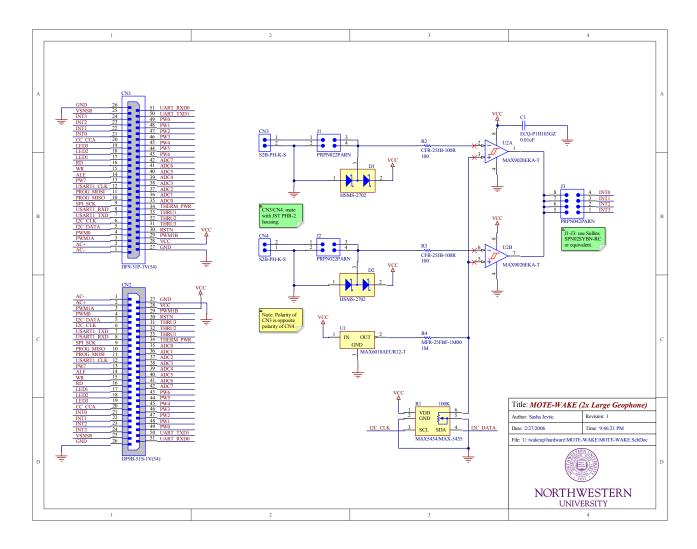


Figure 4: Mote-Wake Schematic

Figure 4 is the schematic diagram for Mote-Wake, as illustrated in Figure 3. Sensors may be connected to CN1 and/or CN3; J1 and J2 are jumpers used to enable/disable the sensors on CN1 and CN3, respectively. Disabling an unused input, if any, is necessary both to save power and prevent spurious event detection. An input protection network consisting of diodes and resistors protects the hardware from large transients which may result from vigorous shaking of the geophone electrostatic discharge, or other sources. D1 and D2 are high-performance Schottky clamping diodes; they combine high switching speed with exceptionally low forward voltage and series resistance. R2 and R3 are current limiting resistors that further limit the system's exposure to damaging transients. Due to exceptionally high input impedance, the R2 and R3 cause virtually no drop in the magnitude of the incoming sensor signal.

Following the input protection network, the sensor signals are passed to the inverting inputs of the low-power dual comparators contained in U2. The comparators feature 4 mV of hysteresis internally, providing both noise immunity and clean switching in the presence of a low slew rate, noisy input. The non-inverting inputs of the comparators are connected to a programmable voltage divider subsystem. The output of the comparators are open-drain, allowing them to be directly connected to the active low/level sensitive interrupt lines of the ATMega128L microcontroller in a wired-OR configuration merely by enabling the ATMega128L's internal pull-up resistors. This configuration conserves resources by avoiding the use of a second interrupt line or an OR gate. Thus, whenever the voltage of an enabled sensor input exceeds that of the non-inverting input voltage level, an ATMega128L interrupt line of the user's choice is taken low. The user may select from INT[0..3], as provided on the Hirose connector using J3; these correspond to ATMega128L interrupts INT[5..8], respectively.

The voltage divider subsystem consists of a low-power

precision 1.263 V voltage reference, allowing the inverting input to both comparators to remain constant over the life of the Mote batteries without the addition of a voltage regulator and providing immunity from power supply transients. The voltage reference output is connected to a series connection of a fixed precision $1 M\Omega$ resistor in series with a $100 \text{ K}\Omega$, 32-tap digital potentiometer with nonvolatile wiper memory. The digital potentiometer, connected to the Mote's I²C bus provides programmatic selection of the voltage provided to the non-inverting inputs of the comparators, thereby effectively enabling remote selection of the wakeup stimulus threshold. Although the I²C address of the digital potentiometer is fixed, it does not conflict with any addresses currently in use in the node hardware we support. Furthermore, alternate addresses may be obtained with the substitution of otherwise identical variants of the digital potentiometer offered by the device's manufacturer. The fixed resistor serves two roles. First, it concentrates the range of possible output voltages of the voltage divider system around the voltage of interest. Second, it greatly increases the resistance of the voltage divider network, thereby avoiding overload on the voltage reference and reducing power consumption in the voltage divider itself.

The Mote-Wake hardware design is robust and versatile, but it has notable limitations. First, the high impedance of its voltage divider network, while helping to save power, precludes the connection of mainstream multimeters to the noninverting comparator inputs to observe the threshold voltage. Such devices do not offer sufficient input impedance to observe the voltage divider output without notably affecting it. Although this poses no problem during operation, it complicates debugging. Second, the Mote-Wake hardware lacks provisions for hot installation/removal due to the design of the Hirose 51-pin connectors used for compatibility with Crossbow MICA2 and MICAz Motes. This connector has no mechanism to guarantee that supply rails make contact prior to I/O lines and, furthermore, there is no general mechanism to prevent corruption during an insertion/removal event on any of the interfaces that are made accessible through this connector.

4.3 Software

We program the node hardware in NesC [13] within the TinyOS [16] operating system. The software side of lucid dreaming consists of a small extension to the run-time and some library functions. Note that the technique can also be used within other operating environments such as MANTIS OS [1], or even without a third-party runtime environment.

An interrupt service routine for wakeup is introduced. This ISR does not presently do anything. Its execution is simply a side-effect of the interrupt bringing the Mote out of sleep. The intent is that after the ISR executes, the Mote continues executing the code immediately after the point at which it entered sleep mode.

A library routine called the "sleep preparation routine" is provided. This small function enables the interrupt that activates the Mote-Wake board and writes to a sleep register to put the Mote into a low-power sleep mode. A second library routine is provided to configure the digital potentiometer, allowing the program to change the threshold level at which an event is generated by Mote-Wake.

5 Power and performance models and measurements

We now present power and performance models for our implementation of lucid dreaming and discuss the results of bench tests with the Mote-Wake PCB. The proposed models can be used by application developers to quickly determine the degree to which the proposed technique will improve power consumption. We show the behavior of the models for a range of parameter values corresponding to current hardware and applications. The symbols for our models can be found in Table 1.

5.1 Power and battery lifetime

The average power consumption, P_{AVG-SO} , of a system using software polling event detection can be approximated as follows:

$$P_{AVG-SO} = (F_{DC}D_{DC})(P_{AC} + P_{S1}) + (F_{MC}D_{MC})(P_{AC} + P_{RT}) + (1 - F_{DC}D_{DC} - F_{MC}D_{MC})(P_{AC} + P_{S1})$$
(1)

The average power consumption of an equivalent system that detects events using lucid dreaming can be approximated as follows:

$$P_{AVG-LD} = (F_{DC}D_{DC})(P_{AC} + P_{S1}) + (F_{MC}D_{MC})(P_{AC} + P_{RT}) + (1 - F_{DC}D_{DC} - F_{MC}D_{MC})(P_{ZZ}) + P_{S2} + P_{MW}$$
(2)

Both models assume that data collection and communication are mutually exclusive events; this assumption is highly accurate for the types of applications where the lucid dreaming technique is most appropriate (e.g., applications with infrequent events and infrequent communication).

Depending on the sensor network architecture used, changes in processor state or radio state may have significant energy costs, i.e., the power consumption of the processor or radio may increase before they become available for computation or communication. This effect can be modeled by increasing the average duration for event processing, D_{DC} ,

Variable	Description	Example value for ACM
P_{AVG-LD}	Average power consumption for lucid dreaming	$1.3 \times 10^{-4} \mathrm{W}$
PAVG-SO	Average power consumption for polling solution	$3.0 \times 10^{-2} \mathrm{W}$
P_{AVG-PR}	Average power consumption for event prediction	No example value
P_{RT}	Power consumption of Mote radio in transmitting state	$3.0 \times 10^{-2} \mathrm{W}$
P_{AC}	Power consumption of Mote CPU in active state	$2.4 \times 10^{-2} \mathrm{W}$
P_{ZZ}	Power consumption of Mote CPU in sleeping state	$3.0 \times 10^{-5} \mathrm{W}$
P_{S1}	Power consumption of primary sensor and data acquisition system	$5.7 \times 10^{-3} \mathrm{W}$
P_{S2}	Power consumption of secondary/wakeup sensor	0 W
P_{MW}	Power consumption of Mote-Wake hardware	$1.6 \times 10^{-5} \mathrm{W}$
F_{DC}	Average frequency of an event resulting in data collection	$1.2 \times 10^{-4} \mathrm{Hz}$
F_{MC}	Average frequency of a communication transmission	$1.2 \times 10^{-5} \mathrm{Hz}$
D_{DC}	Average duration of an event resulting in data collection	3.0 s
D_{MC}	Average duration of a communication transmission	104.0 s
F_{TP}	Average frequency of true positives	No example value
F_{FP}	Average frequency of false positives	No example value
p_{FN}	False negative probability (type I error)	No example value
p_{FP}	False positive probability (type II error)	No example value
p_{TP}	True positive probability $(1 - p_{FN})$	No example value
p_{TN}	True negative probability $(1 - p_{FP})$	No example value

Table 1: Symbols

and/or average duration of communication events, D_{MC} , to include the state transition times.

The literature reports values for P_{RT} , P_{AC} , and P_{ZZ} [5]. P_{S1} and P_{MW} were determined empirically in our lab. P_{S2} is simply the result of our geophone being a self-powered sensor. F_{DC} , F_{MC} , D_{DC} , and D_{MC} are taken from the authors' experience with the ACM application.

We now illustrate the impact of changing the parameters appearing in our models for a number of applications, sensors, and sensor network node architectures. As indicated in Section 2, some researchers have considered the use of reduced and/or predictive duty cycling in order to reduce power consumption. These approaches cannot be used in applications for which missing short events is unacceptable and events have durations that are short compared to the proposed duty cycle period; note that the period must not be short because initializing a Mote carries overhead. Even if missing some events is acceptable, in most applications it is not desirable.

Figure 5 displays the battery life of a sensor network node used in the ACM structural integrity monitoring application as a function of the average number of events per day and the tolerable probability of missing each event. We used a typical battery life of 2,600 mAH for each of the AA alka-line cells. This graph compares three approaches: (1) the proposed lucid dreaming approach, a similar approach using the lowest-power analog wake-up hardware for event-driven applications (2.64 mW) we have found in the litera-

ture [12], and a duty cycling approach. The lucid dreaming and 2.64 mW sensor approaches are guaranteed to detect all events. If events are not predictable, the probability, per event, that the duty cycling approach misses an event is directly related to the proportion of time the system is inactive. As demonstrated in the figure, lucid dreaming consistently outperforms the 2.64 mW sensor approach by well over an order of magnitude. It has lower power consumption than the duty cycling approach except when the number of events per day is extremely high, i.e., over 1,000, and the acceptable event miss probability is very high, i.e., over 0.9. For the ACM application, the expected number of events per day is 10. In this application, the use of lucid dreaming increases the battery life of the application from 10.91 days to 2,669 days, i.e., the battery life is bounded only by the shelf life of the AA batteries used to power the sensor nodes.

The current Crossbow port of TinyOS supports the use of low power states for the processor and radio between the individual samples in a series. During bench tests, this resulted in lower average power consumption during sampling than reported for a MICA2 with a continuously-active microcontroller. However, even if we assume that the power consumption if P_{AC} is reduced to 1/10 the reported value, the Mote-Wake hardware still increase the battery life in the ACM application by 92.6×.

Next, we model schemes in which the arrival of events is predicted. In such schemes, the Mote predicts the interval to the next event, and then puts itself to sleep for that in-

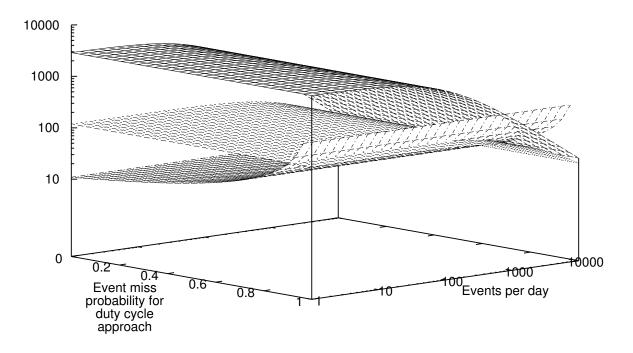


Figure 5: Battery life as a function of event miss probability and F_{DC}

terval. Any such predictor will produce both false negatives (not predicting an event that does occur in the interval) and false positives (predicting an event that does not occur in the interval). False negatives decrease power consumption (because the Mote is not awakened) and increase the miss rate (because it should be). False positives increase the power consumption (because the Mote is awakened when it should not be) and do not affect the miss rate (because we assume the awakened Mote can determine that the event has been falsely predicted.

Our model assumes Poisson arrival processes for actual events, true positives, and false positives. The mean frequencies of the latter are derived from the former. Let the mean frequency of true positives (correctly predicted events) be

$$F_{TP} = F_{DC}p_{TP} = F_{DC}(1 - p_{FN})$$

and the mean frequency of false positives be

$$F_{FP} = F_{DC} p_{FP}$$

where the p_{FN} is the false negative probability and p_{FP} is the false positive probability. Our model for the average power

consumption using event prediction is then a variant of that for lucid dreaming (Equation 2) and is

$$P_{AVG-PR} = (F_{DC}(p_{FP} + (1 - p_{FN}))D_{DC})(P_{AC} + P_{S1}) + (F_{MC}D_{MC})(P_{AC} + P_{RT}) + (1 - F_{DC}(p_{FP} + (1 - p_{FN}))D_{DC} - F_{MC}D_{MC})(P_{ZZ})$$
(3)

It is important to point out that event prediction involves a tradeoff between power consumption and the probability of missing an event. Furthermore, this tradeoff depends on the nature of the predictor bias. For an unbiased predictor, the false positive and false negative rates will be identical ($p_{FP} = p_{FN}$). In this situation, the power consumption for event prediction will be virtually identical to that of lucid dreaming: Equation 3 converges to Equation 2. However, the probability of missing an event in the event prediction scheme will be p_{FN} , while the miss probability in lucid dreaming will always be zero.

5.2 Bench test observations and measurements

We have conducted bench tests of the Mote-Wake PCB. When used to wake the microcontroller in response to vibration, its power consumption is 16.5μ W. We have successfully used in-system programming of Mote-Wake's nonvolatile Maxim MAX5435LEZT-T potentiometers to vary the event interrupt triggering threshold across a wide range of voltages. Measurements of the MICA2 in different power states [5], and the impact of the Mote-Wake board upon the amount of time spent in each power state, indicate that the combined long-term average power consumption of the MICA2 processor/radio board, the MDA300 data acquisition board, the Mote-Wake board, and the sensors, in the ACM application, will be reduced from 29.8 mW to $121.8 \,\mu\text{W}$ by using the Mote-Wake implementation of lucid dreaming, i.e., battery life will be increased from 10.91 days to seven years. In other words, battery life will be limited only by the shelf life of the batteries.

6 Conclusions and Future Work

We have described the technique of lucid dreaming, an approach to achieving ultra-low power consumption in sensor networks for applications that are driven by unpredictable events. Lucid dreaming consists of simple, but powerful, analog threshold detection hardware (the Mote-Wake board) that awakens the and triggers detailed high-rate sampling. The threshold may be set via software. We have demonstrated the utility of lucid dreaming within the context of an application that monitors cracks on critical infrastructure elements, reducing power consumption to 1/245 that required by existing approaches. Mote-Wake and its adjunct software is available from us and can be deployed with standard Crossbow Motes.

Our immediate plans are to expand the capabilities of Mote-Wake, specifically to support more complex event generation functions than simple threshold detection. More broadly, we plan to expand Mote-Wake into a generalpurpose analog toolbox from which power- and rate-critical portions of the sensor network application can be constructed.

For applications similar to that described in Section 3, we will make the electronic Gerber format printed circuit board specifications available for immediate fabrication and use. For applications running on host platforms other than the Crossbow MICA2 and MICAz, or applications with sensing parameters that differ greatly, we hope that the schematic depicted in Figure 4 and described in Section 4 provide a useful starting point to other researchers and designers.

References

- [1] ABRACH, H., BHATTI, S., CARLSON, J., DAI, H., ROSE, J., SHETH, A., SHUCKER, B., AND HAN, R. MANTIS: System support for MultimodAl NeTworks of In-situ Sensors. In ACM International Wkshp. Wireless Sensor Networks and Applications (Sept. 2003).
- [2] AGARWAL, Y., SCHURGERS, C., AND GUPTA, R. Dynamic power management using on demand paging for networked embedded systems. In *Proc. Asia & South Pacific Design Automation Conf.* (Jan. 2005), pp. 755–759.
- [3] AKKAYA, K., AND YOUNIS, M. A survey on routing protocols for wireless sensor networks. *Ad Hoc Networks 3*, 3 (May 2005), 325–349.
- [4] AL-KARAKI, J., AND KAMAL, A. Routing techniques in wireless sensor networks: A survey. *IEEE Wireless Communications* 11, 6 (December 2004), 6–28.
- [5] ANASTASI, G., CONTI, M., FALCHI, A., GREGORI, E., AND PASSARELLA, A. Performance measurements of more sensor networks. In Prof. Int. Wkshp. on Modeling, Analysis, and Simulation of Wireless and Mobile Systems (Oct. 2004).
- [6] Automated crack measurement. http://www.iti.northwestern.edu/acm.
- [7] BARZILAI, A. Improving a Geophone to Produce an Affordable Broadband Seisometer. PhD thesis, Mechanical Engineeering, Stanford University, January 2000.
- [8] BRINCKER, R., LAGO, T., ANDERSEN, P., AND VENTURA, C. Improving the classical geophone sensor element by digital correction. Tech. rep., Pinocchio Data Systems, 2005.
- [9] CROSSBOW TECHNOLOGY INCORPORATED. MICAz Wireless Measurement System Datasheet, 2006. Document Part Number 6020-0060-03 Rev A.
- [10] DOWDING, C. H., AND MCKENNA, L. M. Crack response to long-term and environmental and blast vibration effects. *Journal of Geotechnical and Geoenvironmental Engineering* 131, 9 (September 2005), 1151–1161.
- [11] DOWDING, C. H., OZER, H., AND KOTOWSKY, M. Wireless crack measurment for control of construction vibrations. In *Proceedings of the Atlanta GeoCongress* (2006), Engineering in the Information Technology Age, Geo-Institute of the American Society of Civil Engineers.
- [12] DUTTA, P., GRIMMER, M., ARORA, A., BIBYK, S., AND CULLER, D. Design of a wireless sensor network platform for detecting rare, random, and ephemeral events. In *Proc. Int. Conf. on Information Processing in Sensor Networks* (Apr. 2005).
- [13] GAY, D., LEVIS, P., VON BEHREN, R., WELSH, M., BREWER, E., AND CULLER, D. The nesc language: A holistic approach to networked embedded systems. In *Proceedings of Programming Language Design and Implementation (PLDI)* (June 2003).
- [14] KOTOWSKY, M., AND OZER, H. Wireless data acquisition. Crossbow Smart Dust Challenge, 2004. http://www.iti.northwestern.edu/research/projects/dowding/micro.html.

- [15] KURATA, N., JR., B. F. S., RUIZ-SANDOVAL, M., MIYAMOTO, Y., AND SAKO, Y. A study on building risk monitoring using wireless sensor network MICA mote. In *Proc. Int. Conf. on Structural Health Monitoring and Intelligent Infrastructure* (Nov. 2003), pp. 353–357.
- [16] LEVIS, P., MADDEN, S., GAY, D., POLASTRE, J., SZEWCZYK, R., WOO, A., BREWER, E., AND CULLER, D. The emergence of networking abstractions and techniques in tinyos. In *Proceedings of the First Symposium on Networked Systems Design and Implementation (NSDI)* (2004).
- [17] LYNCH, J. P., LAW, K. H., KIREMIDJIAN, A. S., KENNY, T. W., CARRYER, E., AND PARTRIDGE, A. The design of a wireless sensing unit for structural health monitoring. In *Proc. Int. Wkshp. on Structural Health Monitoring* (Sept. 2001).
- [18] OZER, H. Wireless crack measurement for control of construction vibrations. Master's thesis, Department of Civil and Environmental Engineering, Northwestern University, 2005.
- [19] POLASTRE, J., SZEWCZYK, R., SHARP, C., AND CULLER, D. The mote revolution: Low power wireless sensor network devices. In *Proceedings of the Symposium on High Performance Chips (HOT-CHIPS)* (August 2004).
- [20] RABEY, J. M., AMMER, M. J., DA SILVA JR., J. L., PATEL, D., AND ROUNDY, S. PicoRadio supports ad hoc ultra-low power wireless networking. *IEEE Computer* (July 2000), 42–48.
- [21] SINHA, A., AND CHANDRAKASAN, A. Dynamic power management in wireless sensor networks. *IEEE Design and Test of Computers* (Mar. 2001), 62–74.
- [22] XU, N., RANGWALA, S., CHINTALAPUDI, K. K., GANESAN, D., BROAD, A., GOVINDAN, R., AND ESTRIN, D. A wireless sensor network for structural monitoring. In *Proc. Conf. on Embedded and Networked Sensor Systems* (Nov. 2004).
- [23] ZHENG, R., HOU, J. C., AND SHA, L. Asynchronous wakeup for ad hoc networks. In *Proc. Int. Symp. on Mobile Ad Hoc Networking and Computing* (June 2003), pp. 35–45.