Embedded System Design and Synthesis

Robert Dick

http://robertdick.org/esds/ Office: EECS 2417-E Department of Electrical Engineering and Computer Science University of Michigan



Data compression

Embedded system memory organization Overview of real-time and embedded operating systems Embedded application/OS time, power, and energy estimation Homework

Outline

- 1. Data compression
- 2. Embedded system memory organization
- 3. Overview of real-time and embedded operating systems
- 4. Embedded application/OS time, power, and energy estimation

5. Homework

Data compression

Embedded system memory organization Overview of real-time and embedded operating systems Embedded application/OS time, power, and energy estimation Homework

Data compression review

- Lossy compression.
- Lossless compression.
- Uses in embedded systems.
- Predictive models.
- Relationship with intelligence: Hutter Prize.
 - €50,000 per percent.
- Kolmogorov complexity.

Data compression

Embedded system memory organization

Overview of real-time and embedded operating systems Embedded application/OS time, power, and energy estimation Homework

Outline

- 1. Data compression
- 2. Embedded system memory organization
- 3. Overview of real-time and embedded operating systems
- 4. Embedded application/OS time, power, and energy estimation

5. Homework

Embedded system memory organization

- Control of datum location: static or dynamic?
- Implications of real-time deadlines?
- Implications of networked systems?
- Implications of tight constraints on transistor count?
- Implications of tight constraints on memory?
- Errors related to misuse of memory?

Outline

- 1. Data compression
- 2. Embedded system memory organization
- 3. Overview of real-time and embedded operating systems
- 4. Embedded application/OS time, power, and energy estimation

5. Homework

Outline

ntroduction, motivation, and past work Examples of energy optimization Simulation infrastructure Results

- 1. Data compression
- 2. Embedded system memory organization
- 3. Overview of real-time and embedded operating systems
- 4. Embedded application/OS time, power, and energy estimation

5. Homework

Introduction, motivation, and past work Examples of energy optimization Simulation infrastructure Results

Collaborators on project

Princeton Niraj K. Jha

NEC Labs America Ganesh Lakshminarayana Anand Raghunathan

Section outline

Introduction, motivation, and past work Examples of energy optimization Simulation infrastructure Results

 Embedded application/OS time, power, and energy estimation Introduction, motivation, and past work Examples of energy optimization Simulation infrastructure Results

Introduction, motivation, and past work Examples of energy optimization Simulation infrastructure Results

Introduction

- Real-Time Operating Systems are often used in embedded systems
- They simplify use of hardware, ease management of multiple tasks, and adhere to real-time constraints
- Power is important in many embedded systems with RTOSs
- RTOSs can consume significant amount of power
- They are re-used in many embedded systems
- They impact power consumed by application software
- RTOS power effects influence system-level design

Introduction, motivation, and past work Examples of energy optimization Simulation infrastructure Results

Real-time operating systems (RTOS)

- Interaction between HW and SW
 - Rapid response to interrupts
 - HW interface abstraction
- Interaction between different tasks
 - Communication
 - Synchronization
- Multitasking
 - Ideally fully preemptive
 - Priority-based scheduling
 - Fast context switching
 - Support for real-time clock

Introduction, motivation, and past work Examples of energy optimization Simulation infrastructure Results

General-purpose OS stress

- Good average-case behavior
- Providing many services
- Support for a large number of hardware devices

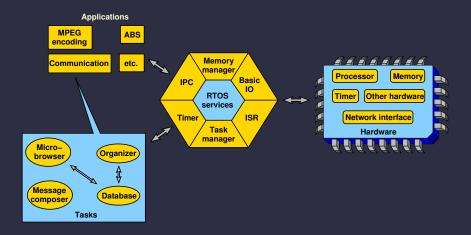
RTOSs stress

- Predictable service execution times
- Predictable scheduling
- Good worst-case behavior
- Low memory usage
- Speed
- Simplicity

Predictability

- General-purpose computer architecture focuses on average-case
 - Caches
 - Prefetching
 - Speculative execution
- Real-time embedded systems need predictability
 - Disabling or locking caches is common
 - Careful evaluation of worst-case is essential
 - Specialized or static memory management common

RTOS overview



Introduction, motivation, and past work Examples of energy optimization Simulation infrastructure Results

RTOS power consumption

- Used in several low-power embedded systems
- Need for RTOS power analysis
 - Significant power consumption
 - Impacts application software power
 - Re-used across several applications

Introduction, motivation, and past work Examples of energy optimization Simulation infrastructure Results

RTOS and real-time references

- K. Ramamritham and J. Stankovic. Scheduling algorithms and operating systems support for real-time systems. *Proc. IEEE*, 82(1):55–67, January 1994
- Giorgio C. Buttazzo. *Hard Real-Time Computing Systems*. Kluwer Academic Publishers, Boston, 2000

Prior work

- Vivek Tiwari, Sharad Malik, and Andrew Wolfe. Compilation techniques for low energy: An overview. In *Proc. Int. Symp. Low-Power Electronics*, pages 38–39, October 1994
- Y. Li and J. Henkel. A framework for estimating and minimizing energy dissipation of embedded HW/SW systems. In *Proc. Design Automation Conf.*, pages 188–193, June 1998
- J. J. Labrosse. MicroC/OS-II. R & D Books, KS, 1998

Introduction, motivation, and past work Examples of energy optimization Simulation infrastructure Results

Embedded OS power references

- T. Cignetti, K. Komarov, and C. Ellis. Energy estimation tools for the Palm. In *Proc. Int. Wkshp. on Modeling, Analysis and Simulation of Wireless and Mobile Systems*, pages 96–103, August 2000.
- Robert P. Dick, G. Lakshminarayana, A. Raghunathan, and Niraj K. Jha. Analysis of power dissipation in real-time operating systems. *IEEE Trans. Computer-Aided Design of Integrated Circuits and Systems*, 22(5):615–627, May 2003.
- A Shye, B Scholbrock, and G Memik. Into the wild: studing real user activity patterns to guide power optimizations for mobile architectures. In *Proc. Int. Symp. on Microarchitecture*, pages 168–178, 2009.
- M Dong and L Zhong. Sesame: A self-constructive virtual power meter for battery-powered mobile systems. Technical report, 2010

Introduction, motivation, and past work Examples of energy optimization Simulation infrastructure Results

RTOS power references

- K. Baynes, C. Collins, E. Fiterman, B. Ganesh, P. Kohout,
 C. Smit, T. Zhang, and B. Jacob. The performance and energy consumption of three embedded real-time operating systems. In *Proc. Int. Conf. Compilers, Architecture & Synthesis for Embedded Systems*, pages 203–210, November 2001
- T.-K. Tan, A. Raghunathan, and Niraj K. Jha. EMSIM: An energy simulation framework for an embedded operating system. In *Proc. Int. Symp. Circuits & Systems*, pages 464–467, May 2002

Contributions

- First detailed power analysis of RTOS
 - Proof of concept later used by others
- Applications
 - Low-power RTOS
 - Energy-efficient software architecture
 - Incorporate RTOS effects in system design

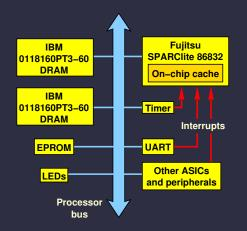
Section outline

Introduction, motivation, and past work Examples of energy optimization Simulation infrastructure Results

 Embedded application/OS time, power, and energy estimation Introduction, motivation, and past work Examples of energy optimization Simulation infrastructure Results

Introduction, motivation, and past work Examples of energy optimization Simulation infrastructure Results

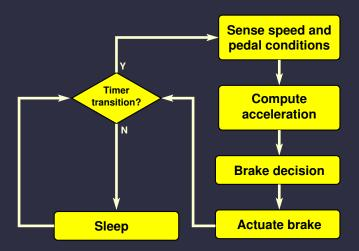
Simulated embedded system



- Easy to add new devices
- Cycle-accurate model
- Fujitsu board support library used in model
- $\mu C/OS$ -II RTOS used

Introduction, motivation, and past work Examples of energy optimization Simulation infrastructure Results

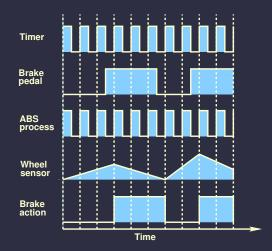
Periodically triggered ABS



24

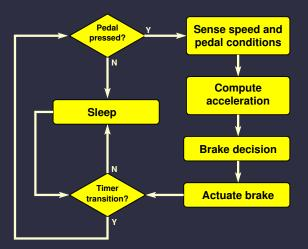
Introduction, motivation, and past work Examples of energy optimization Simulation infrastructure Results

Periodically triggered ABS timing



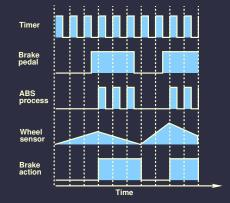
Introduction, motivation, and past work Examples of energy optimization Simulation infrastructure Results

Selectively triggered ABS



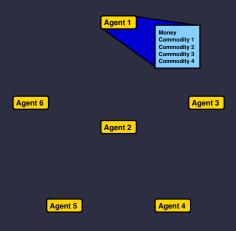
Introduction, motivation, and past work Examples of energy optimization Simulation infrastructure Results

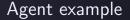
Selectively triggered ABS timing




63% reduction in energy and power consumption

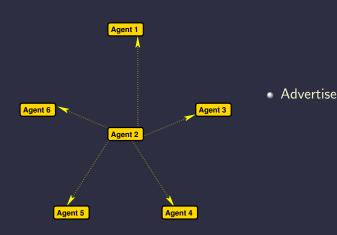
Agent example








Agent example



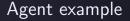




Agent example

Agent 1 Agent 6 Agent 3 ----Agent 2 Agent 5 Agent 4

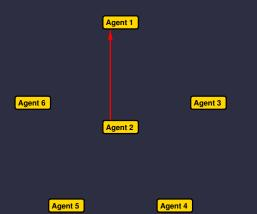
- Advertise
- Bid
- Offer





Agent example

Introduction, motivation, and past work Examples of energy optimization Simulation infrastructure Results




Robert Dick Embedded System Design and Synthesis

Advertise

Transfer results

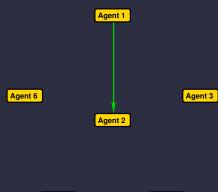
Bid

Offer





Agent example



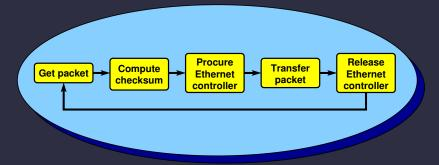
- Advertise
- Bid
- Offer
- Transfer results





Introduction, motivation, and past work Examples of energy optimization Simulation infrastructure Results

Single task network interface

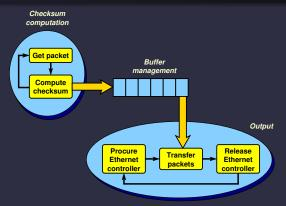


Checksum computation and output

Procuring Ethernet controller has high energy cost

Introduction, motivation, and past work Examples of energy optimization Simulation infrastructure Results

Multi-tasking network interface



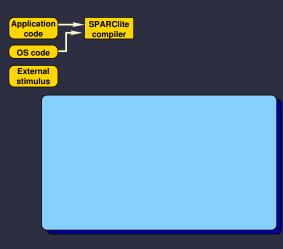
RTOS power analysis suggests process re-organization. 21% reduction in energy consumption. Similar power consumption.

Section outline

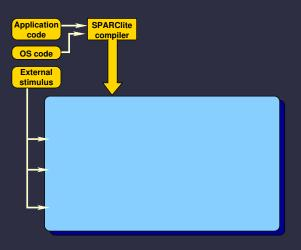
Introduction, motivation, and past work Examples of energy optimization Simulation infrastructure Results

 Embedded application/OS time, power, and energy estimation Introduction, motivation, and past work Examples of energy optimization Simulation infrastructure Results

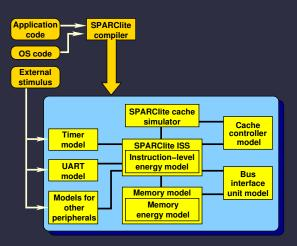
Introduction, motivation, and past work Examples of energy optimization Simulation infrastructure Results



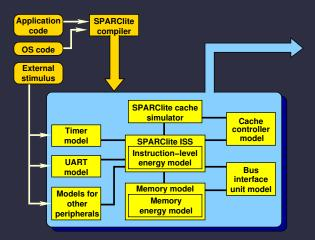
Introduction, motivation, and past work Examples of energy optimization Simulation infrastructure Results



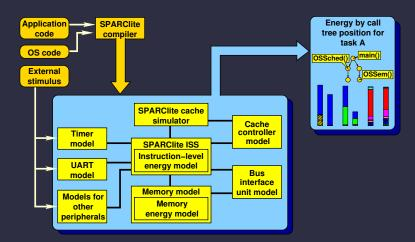
Introduction, motivation, and past work Examples of energy optimization Simulation infrastructure Results



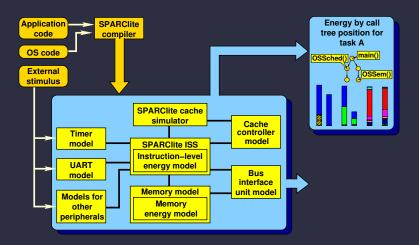
Introduction, motivation, and past work Examples of energy optimization Simulation infrastructure Results



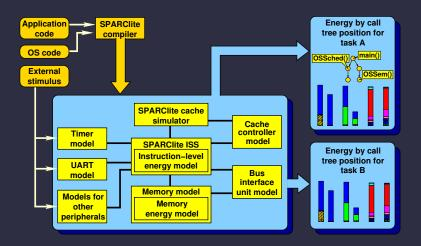
Introduction, motivation, and past work Examples of energy optimization Simulation infrastructure Results



Introduction, motivation, and past work Examples of energy optimization Simulation infrastructure Results



Introduction, motivation, and past work Examples of energy optimization Simulation infrastructure Results



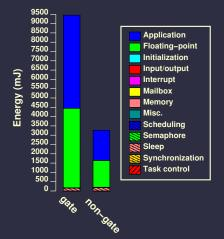
Section outline

Introduction, motivation, and past work Examples of energy optimization Simulation infrastructure Results

 Embedded application/OS time, power, and energy estimation Introduction, motivation, and past work Examples of energy optimization Simulation infrastructure Results

Introduction, motivation, and past work Examples of energy optimization Simulation infrastructure Results

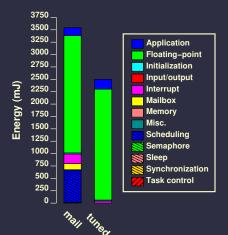
ABS optimization effects



- Redesigned application after using simulator to locate areas where power was wasted
- 63% energy reduction
- 63% power reduction
- RTOS directly accounted for 50% of system energy

Introduction, motivation, and past work Examples of energy optimization Simulation infrastructure Results

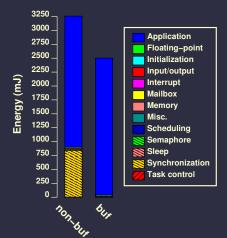
Agent optimization effects



- Mail version used RTOS mailboxes for information transmission
- Tuned version carefully hand-tuned to used shared memory
- Power can be reduced at a cost
 - Increased application software complexity
 - Decreased flexibility

Introduction, motivation, and past work Examples of energy optimization Simulation infrastructure Results

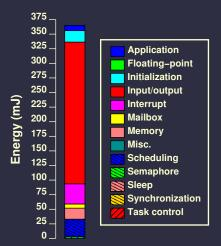
Ethernet optimization effects



- Determined that synchronization routine cost was high
 - Used RTOS buffering to amortize synchronization costs
- 20.5% energy reduction
- 0.2% power reduction
- RTOS directly accounted for 1% of system energy
 - Energy savings due to improved RTOS use, not reduced RTOS energy

Introduction, motivation, and past work Examples of energy optimization Simulation infrastructure Results

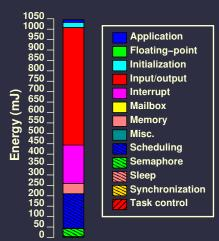
Mailbox example



- Rapid mailbox communication between tasks
- RTOS directly accounted for 99% of system energy

Introduction, motivation, and past work Examples of energy optimization Simulation infrastructure Results

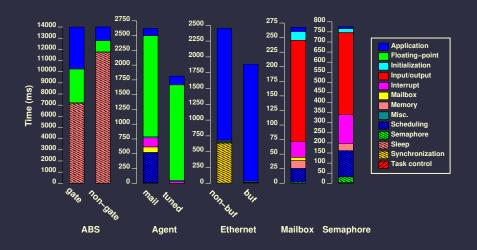
Semaphore example



- Semaphores used for task synchronization
- RTOS directly accounted for 98.7% of system energy

Introduction, motivation, and past work Examples of energy optimization Simulation infrastructure Results

Time results



Energy bounds

Service	Minimum	Maximum	
	energy (µJ)	energy (µJ)	
AgentTask	3.41	4727.88	
fptodp	17.46	49.72	
BSPInit	3.52	3.52	
fstat	16.34	16.34	
CPUInit	287.15	287.15	
fstat_r	31.26	31.26	
GetPsr	0.38	0.55	
init_bss	2.86	3.07	
GetTbr	0.40	0.53	
init_data	4.23	4.37	
InitTimer	2.53	2.53	
init_timer	18012.10	20347.00	
OSCtxSw	46.63	65.65	
init_tvecs	1.31	1.31	
OSDisableInt	0.84	1.31	
•••	•••	•••	

Semaphore example hierarchical call tree

T						
		Function	Energy(µJ) invocation	Energy (%)	Time (ms)	Calls
realstart	init_tvecs		1.31	0.00	0.00	1
25.40 mJ total	init_timer	liteled	4.26	0.00	0.00	1
2.43 %	18.01 mJ total					
	1.72 %					
	startup	do_main	7363.11	0.70	5.57	1
	7.39 mJ total	save_data	5.08	0.00	0.00	1
	0.71 %	init_data	4.23	0.00	0.00	1
		init_bss	2.86	0.00	0.00	1
		cache_on	8.82	0.00	0.01	1
Task1	win_unf_trap		6.09	1.16	9.43	1999
508.88 mJ total	OSDisableInt		0.98	0.09	0.82	1000
48.69 %	OSEnableInt		1.07	0.10	0.92	1000
	OSSemPend	win_unf_trap	6.00	0.57	4.56	999
	104.59 mJ total	OSDisableInt	0.94	0.18	1.56	1999
	10.01 %	OSEnableInt	0.94	0.18	1.56	1999
		OSEventTaskWait	13.07	1.25	9.89	999
		OSSched	66.44	6.35	51.95	999
	OSSemPost	OSDisableInt	0.96	0.09	0.78	1000
	9.82 mJ total 0.94 %	OSEnableInt	0.98	0.09	0.81	1000
	OSTimeGet	OSDisableInt	0.84	0.08	0.66	1000
	4.62 mJ total	OSEnableInt	0.98	0.09	0.81	1000
	0.44 %					
	CPUInit	BSPInit	3.52	0.00	0.00	1
	0.29 mJ total	exceptionHandler	15.51	0.02	0.17	15
	0.03 %					
	printf	win_unf_trap	6.18	0.59	4.87	1000
	368.07 mJ total	vfprintf	355.04	33.97	257.55	1000
	35.22 %					

Introduction, motivation, and past work Examples of energy optimization Simulation infrastructure Results

Example power-efficient change to RTOS

- Small changes can greatly improve RTOS power consumption
- $\bullet~\mu C/OS\text{-II}$ tracks processor loading by incrementing a counter when idle
- However, this is not a good low-power design decision
- NOPs have lower power than add or increment instructions
- Sleep mode has *much* lower power
- Can disable loading counter and use NOPs or sleep mode

Introduction, motivation, and past work Examples of energy optimization Simulation infrastructure **Results**

Example power-efficient change to RTOS

- Alternatively, can use timer-based sampling
 - Normally NOP or sleep when idle
 - Wake up on timer ticks
 - Sample highest non-timer ISR task
 - If it's the idle task, increment a counter
 - Can dramatically reduce power consumption without losing functionality

Introduction, motivation, and past work Examples of energy optimization Simulation infrastructure Results

RTOS Conclusions

- Demonstrated that RTOS significantly impacts power
- RTOS power analysis can improve application software design
- Applications
 - Low-power RTOS design
 - Energy-efficient software architecture
 - Consider RTOS effects during system design

Introduction, motivation, and past work Examples of energy optimization Simulation infrastructure **Results**

Reference

Kaushik Ghosh, Bodhisattwa Mukherjee, and Karsten Schwan. A survey of real-time operating systems. Technical report, College of Computing, Georgia Institute of Technology, February 1994

Outline

- 1. Data compression
- 2. Embedded system memory organization
- 3. Overview of real-time and embedded operating systems
- 4. Embedded application/OS time, power, and energy estimation
- 5. Homework

Memory hierarchy and scheduling reading I

- Due 4 October: Yu-Kwong Kwok and Ishfaq Ahmad.
 Benchmarking and comparison of the task graph scheduling algorithms. *J. of Parallel and Distributed Computing*, 59(3):381–422, 1999.
- Due 6 October: L. Yang, Robert P. Dick, Haris Lekatsas, and Srimat Chakradhar. High-performance operating system controlled on-line memory compression. *ACM Trans. Embedded Computing Systems*, 9(4):30:1–30:28, March 2010.
- Due 11 October: Preeti Ranjan Panda, Nikil D. Dutt, and Alexandru Nicolau. On-chip vs. off-chip memory: the data partitioning problem in embeddeed processor-based systems. *ACM Trans. Embedded Computing Systems*, 5(3):682–704, July 2000.

Upcoming topics

- Technology trends.
- Power analysis and optimization.
- Emerging applications: CPS.
- Human-centered computer design.
- Energy supply in embedded systems.